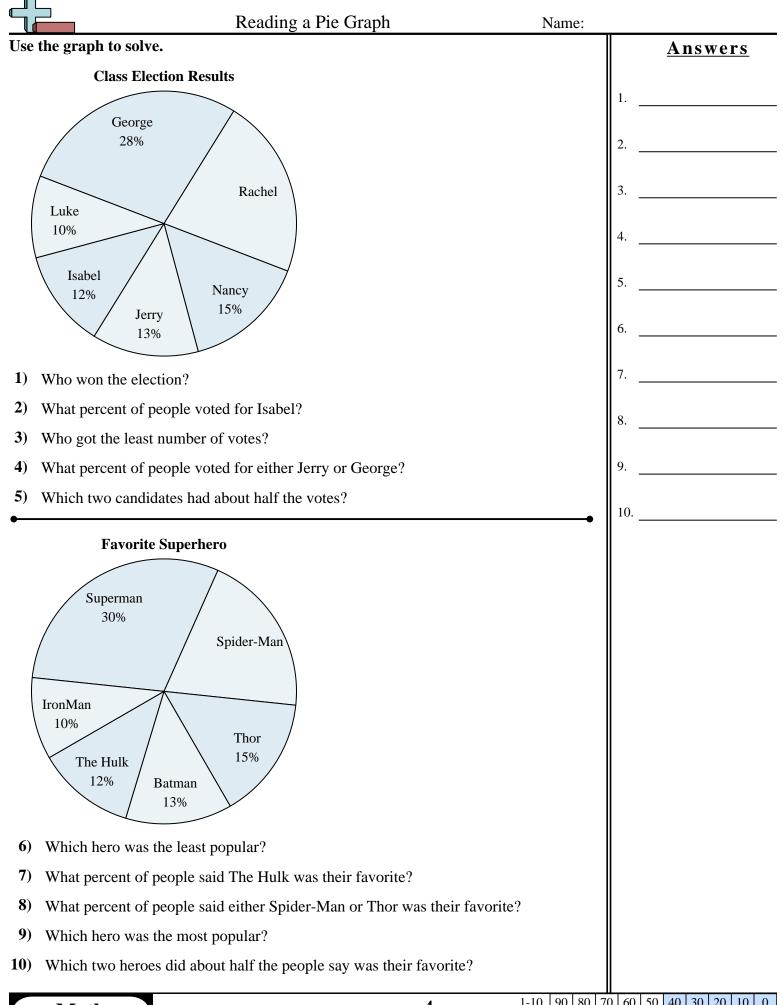
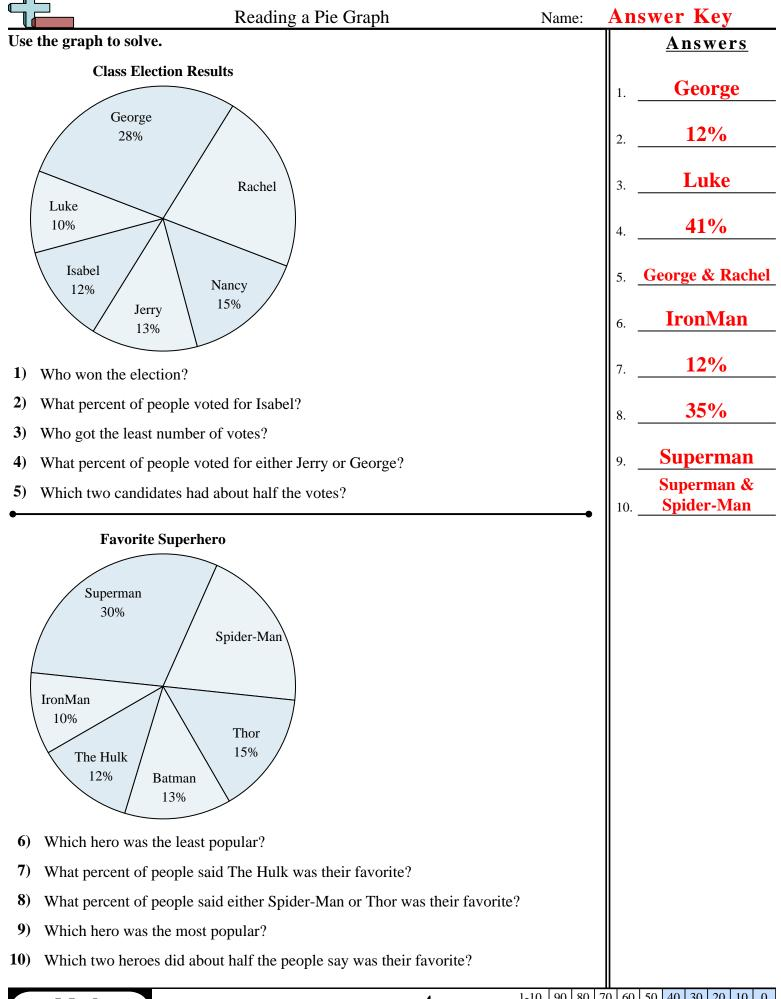
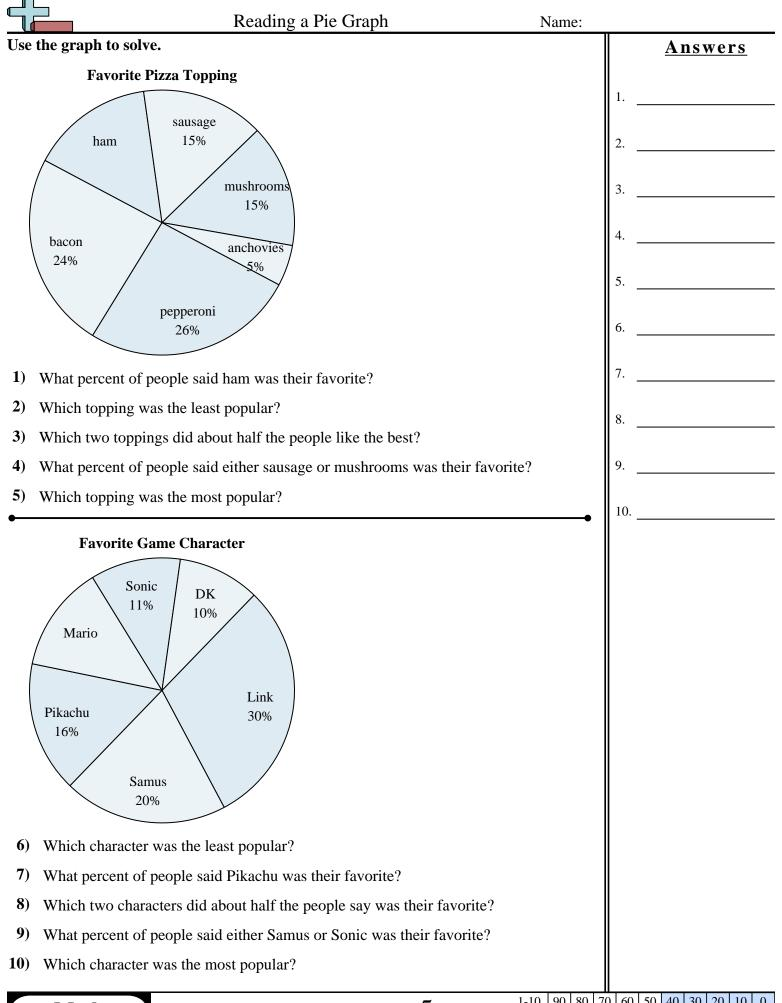


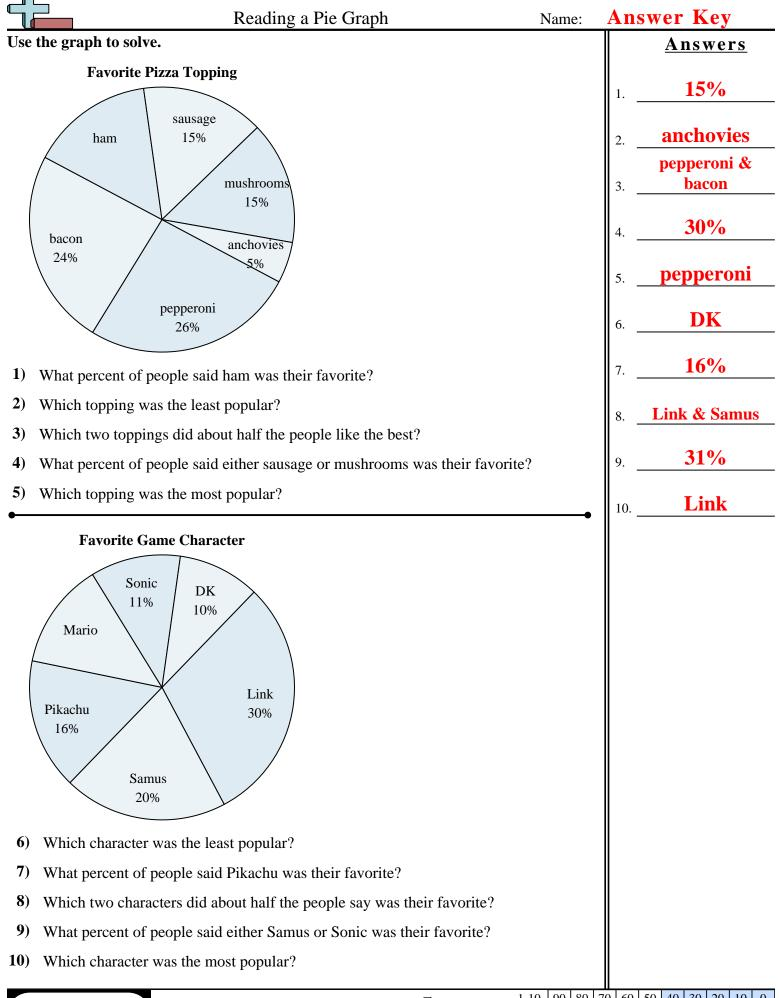
3

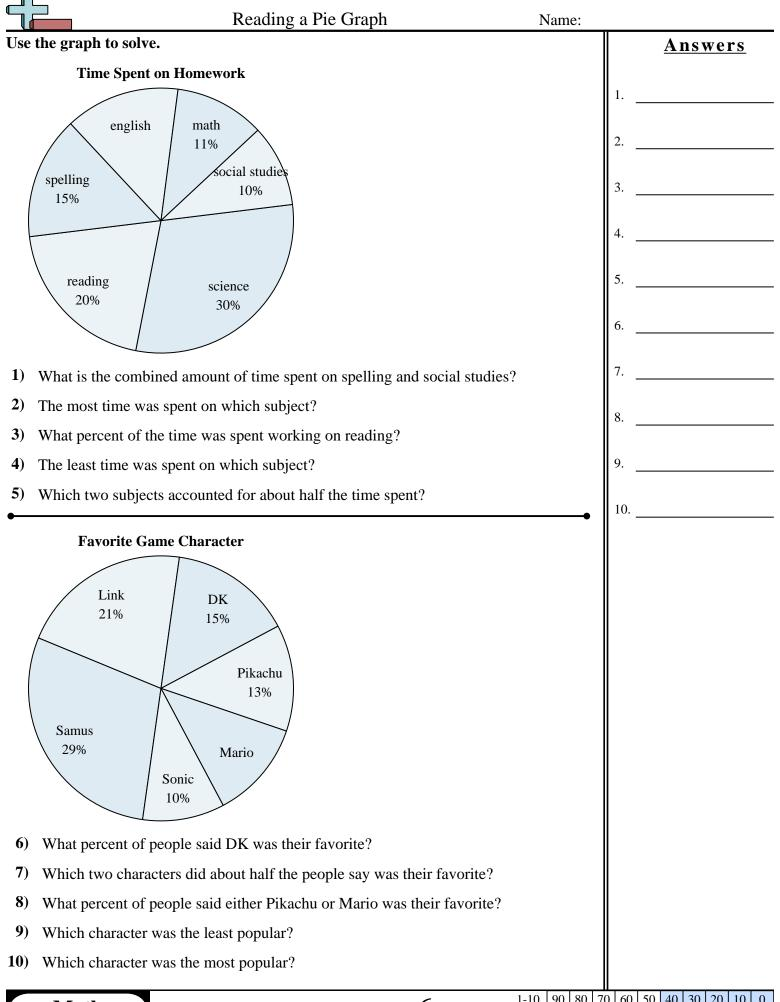


Math

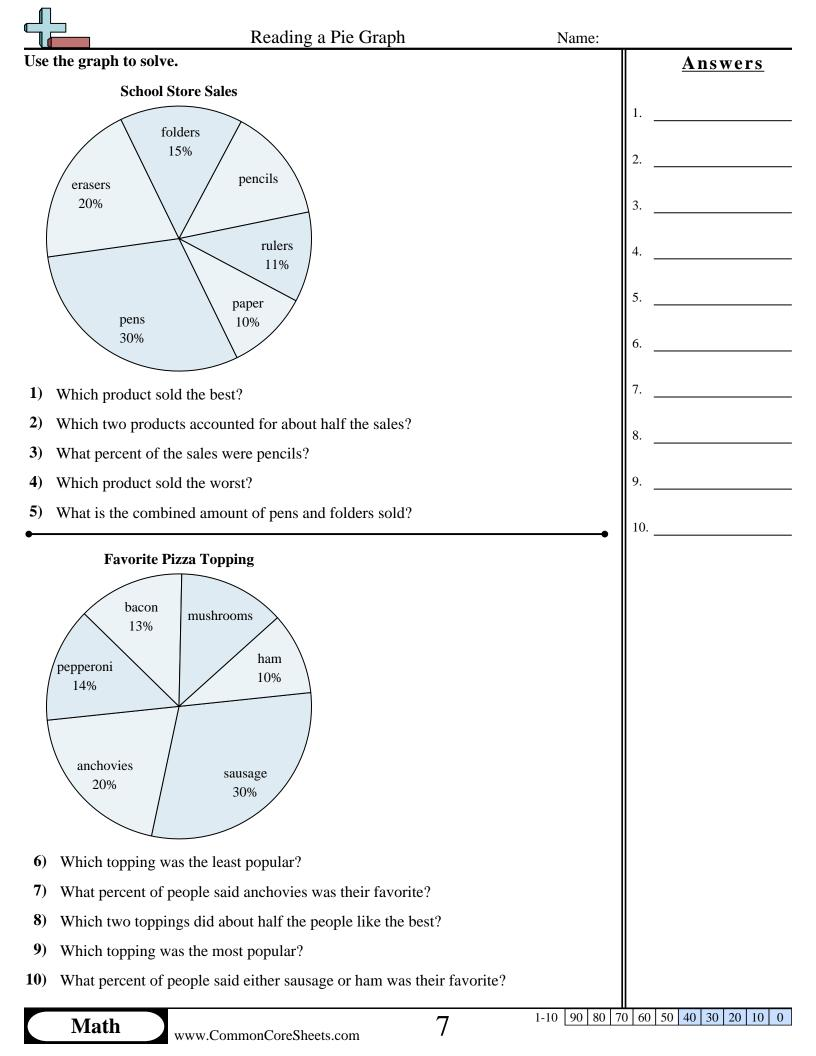




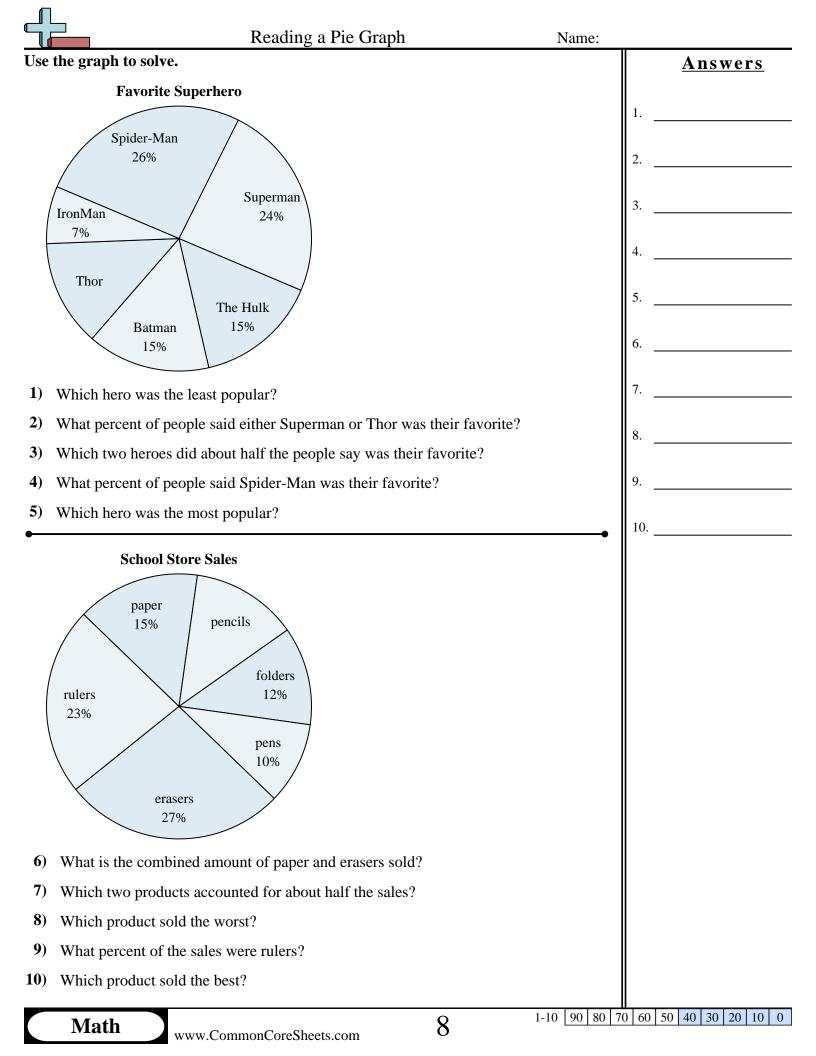


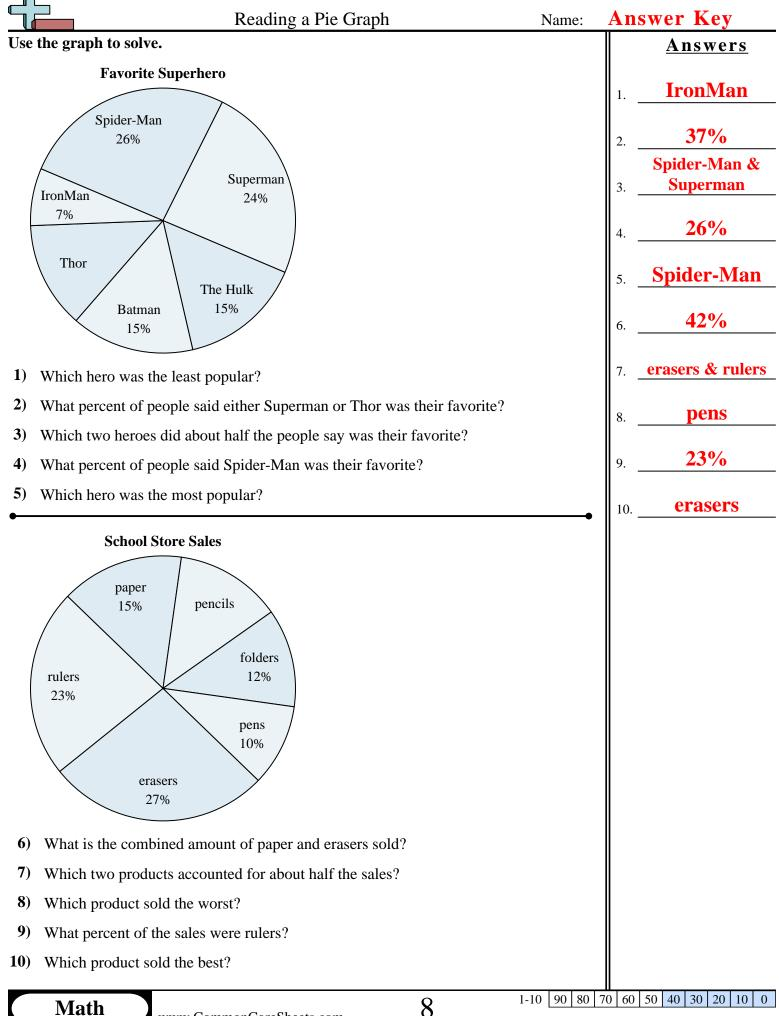


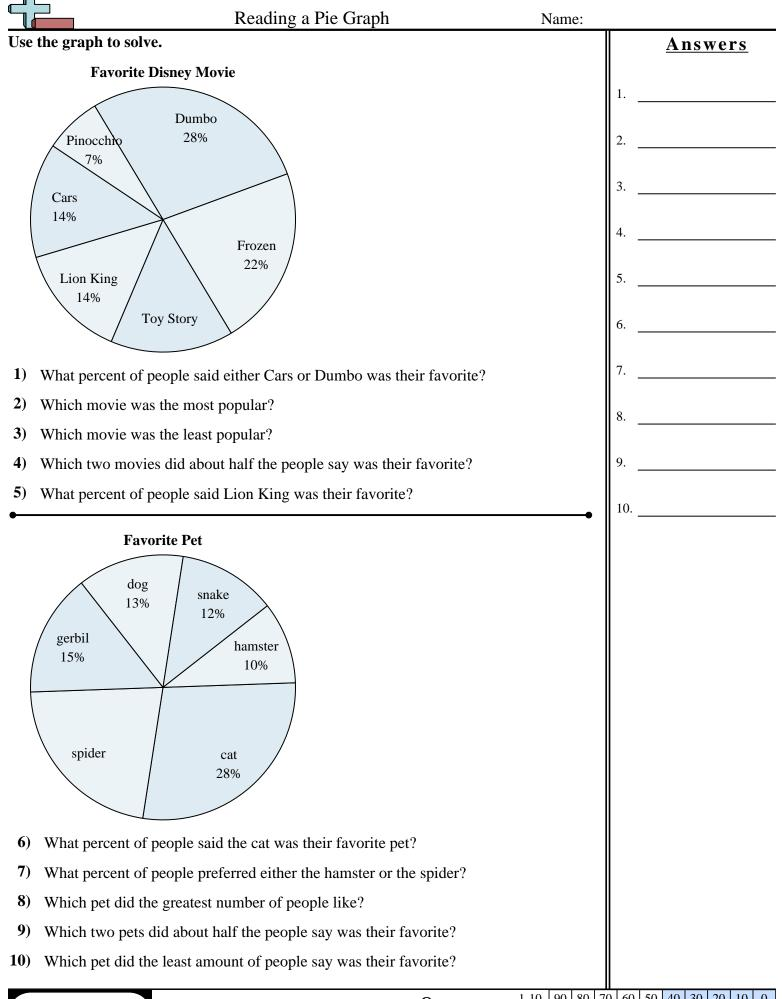
Reading a Pie Graph	Name:	Answer Key
se the graph to solve.		Answers
Time Spent on Homework		1. 25%
english math 11%		2. science
spelling 15% social studies		3. 20%
		4. social studies
reading science 20% 30%		5. science & reading
30%		6. <u>15%</u>
What is the combined amount of time spent on spelling and social studies?		7. Samus & Link
The most time was spent on which subject?		8. 25%
What percent of the time was spent working on reading?		
The least time was spent on which subject?		9. Sonic
Which two subjects accounted for about half the time spent?		10. Samus
Favorite Game Character Link DK 21% Pikachu 13% Samus 29% Mario Sonic 10%		
What percent of people said DK was their favorite?		
) Which two characters did about half the people say was their favorite?		
) What percent of people said either Pikachu or Mario was their favorite?		
) Which character was the least popular?		
) Which character was the most popular?		



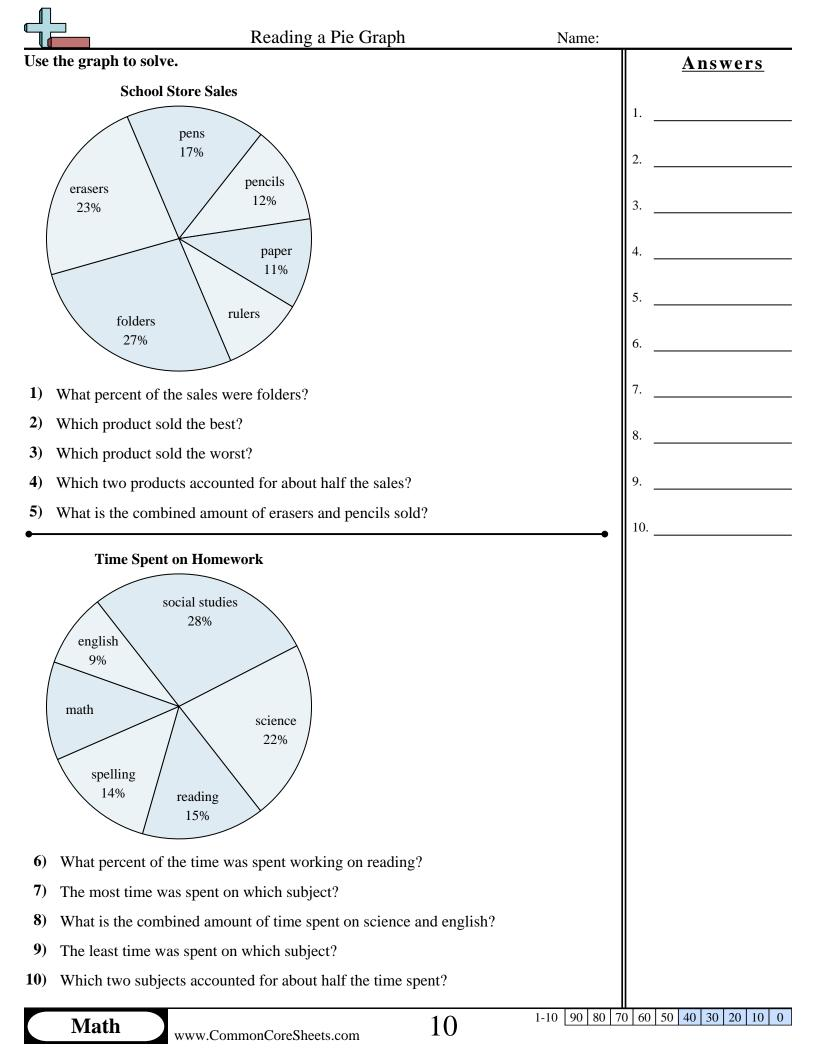
Reading a Pie Graph	Name:	Answer Key
se the graph to solve.		Answers
School Store Sales folders		1. pens
eracers pencils		2. pens & erasers
erasers 20%		3. 14%
rulers 11%		4. paper
paper		5. 45%
pens 10% 30%		6. ham
) Which product sold the best?		7. 20%
Which two products accounted for about half the sales?		sausage & 8. anchovies
) What percent of the sales were pencils?		0.
) Which product sold the worst?		9. sausage
What is the combined amount of pens and folders sold?		10. 40%
bacon 13% mushrooms ham 14% 10% anchovies 20% sausage 30%		
6) Which topping was the least popular?		
7) What percent of people said anchovies was their favorite?		
Which two toppings did about half the people like the best?		
9) Which topping was the most popular?		







Use the graph to solve. Favorite Disney Movie Pinocechio 28% 28% 28% 28% 2% 2% 1. 42% 2. Dumbo 3. Pinocechio 4. Dumbo & Frozen 5. 14% 6. 28% 7. 32% 8. cat 9. cat & spider 9. cat & spider 10. hamster 6. What percent of people said the cat was their favorite? 5. What percent of people said Lion King was their favorite? 5. What percent of people said Lion King was their favorite? 5. What percent of people said Lion King was their favorite? 5. Mamster 6. What percent of people said the cat was their favorite pet? 7. What percent of people said the cat was their favorite pet? 7. What percent of people said the cat was their favorite pet? 8. Which pet did the greatest number of people like?	Reading a Pie Graph Na	me: A	nswer Key
Favorite Disney Movie 42%			
 Pinocchio 28% 28% Cars 14% Pinocchio Pinocchio Pinocchio Dumbo & Frozen 14% 28% 20% Which movie was the most popular? Which movie was the most popular? Which movie was the least popular? Which two movies did about half the people say was their favorite? What percent of people said Lion King was their favorite? What percent of people said Lion King was their favorite? What percent of people said the cat was their favorite pet? Mhat percent of people said the cat was their favorite pet? What percent of people preferred either the hamster or the spider? What percent of people preferred either the hamster or the spider? Which pet did the greatest number of people like? 	Favorite Disney Movie		
 Pinocchio 28% 28% 28% 28% 2. Dumbo 3. Pinocchio 4. Dumbo & Frozen 5. 14% 6. 28% 7. 32% 8. cat 9. cat & spider 9. cat & spider 10. hamster 10. hamster 60 What percent of people said the cat was their favorite pet? 7. Mat percent of people said the cat was their favorite pet? 8. Which percent of people preferred either the hamster or the spider? 8. Which percent of people preferred either the hamster or the spider? 8. Which percent of people preferred either the hamster or the spider? 8. Which percent of people preferred either the hamster or the spider? 8. Which percent of people preferred either the hamster or the spider? 8. Which percent of people preferred either the hamster or the spider? 8. Which percent of people preferred either the hamster or the spider? 9. What percent of people preferred either the hamster or the spider? 9. Which percent of people preferred either the hamster or the spider? 9. Which percent of people preferred either the hamster or the spider? 9. Which percent of people preferred either the hamster or the spider? 9. Which percent of people preferred either the hamster or the spider? 9. Which percent of people preferred either the hamster or the spider? 9. Which percent of people preferred either the hamster or the spider? 9. Which percent of people perferred either the hamster or the spider? 		1.	42%
 3. Pinocchio 4. Dumbo & Frozen 5. 14% 6. 28% 7. 32% 8. cat 9. cat & spider 9. cat & spider 10. hamster 11. What percent of people said the cat was their favorite pet? 12. What percent of people said the cat was their favorite pet? 11. What percent of people said the cat was their favorite pet? 12. What percent of people said the cat was their favorite pet? 13. Pinocchio 4. Dumbo & Frozen 5. 14% 6. 28% 7. 32% 8. cat 9. cat & spider 10. hamster 		2	Dumbo
 Cars 14% 14% Frozen 22% 22% 1 What percent of people said either Cars or Dumbo was their favorite? 3 Which movie was the most popular? 4 Which two movies did about half the people say was their favorite? 5 What percent of people said Lion King was their favorite? 6 cat & spider 9. cat & spider 9. cat & spider 10. hamster 10. hamster 6 What percent of people said the cat was their favorite pet? 7 What percent of people said the cat was their favorite pet? 7 What percent of people said the cat was their favorite pet? 8 Which pet did the greatest number of people like? 			Dinoschio
 4. Dumbo & Frozen 5. 14% 6. 28% 7. 32% 8. cat 9. cat & spider 9. cat & spider 10% <l< td=""><td></td><td>3</td><td></td></l<>		3	
 Lion King 14% 70 y Story 22% 1) What percent of people said either Cars or Dumbo was their favorite? 2) Which movie was the most popular? 3) Which movie was the least popular? 4) Which two movies did about half the people say was their favorite? 5) What percent of people said Lion King was their favorite? 6) What percent of people said the cat was their favorite pet? 6) What percent of people said the cat was their favorite pet? 6) What percent of people said the cat was their favorite pet? 7) What percent of people preferred either the hamster or the spider? 8) Which pet did the greatest number of people like? 		4	Dumbo & Frozen
 14% Toy Story 1 What percent of people said either Cars or Dumbo was their favorite? 2 Which movie was the most popular? 3 Which movie was the least popular? 4 Which two movies did about half the people say was their favorite? 5 What percent of people said Lion King was their favorite? 6 <u>28%</u> 8 <u>cat</u> 9 <u>cat & spider</u> 10 <u>hamster</u> 10 <u>hamster</u> 10 <u>hamster</u> 6 What percent of people said the cat was their favorite pet? 7 What percent of people said the cat was their favorite pet? 7 What percent of people preferred either the hamster or the spider? 8 Which pet did the greatest number of people like? 		5	14%
 1) What percent of people said either Cars or Dumbo was their favorite? 2) Which movie was the most popular? 3) Which movie was the least popular? 4) Which two movies did about half the people say was their favorite? 5) What percent of people said Lion King was their favorite? 6) What percent of people said the cat was their favorite pet? 6) What percent of people said the cat was their favorite pet? 7. 32% 8. cat 9. cat & spider 10. hamster 			
 a) what percent of people said efficience cars of Dambo was their favorite? b) Which movie was the most popular? cat & spider cat & spider cat & spider hamster 	Toy Story	6	28%
 3) Which movie was the least popular? 4) Which two movies did about half the people say was their favorite? 5) What percent of people said Lion King was their favorite? 6) What percent of people said the cat was their favorite pet? 7) What percent of people said the cat was their favorite pet? 8) Which pet did the greatest number of people like? 	1) What percent of people said either Cars or Dumbo was their favorite?	7	32%
 3) Which movie was the least popular? 4) Which two movies did about half the people say was their favorite? 9. cat & spider 9. cat & spider 10. hamster 10. hamster 10. <li< td=""><td>2) Which movie was the most popular?</td><td>0</td><td>cat</td></li<>	2) Which movie was the most popular?	0	cat
 5) What percent of people said Lion King was their favorite? 10. hamster 	3) Which movie was the least popular?	0	
 Favorite Pet Gog 13% 12% 12% 12% 12% 12% 12% 12% 12% 12% 12	4) Which two movies did about half the people say was their favorite?	9	cat & spider
 Favorite Pet dog snake 13% 12% hamster 15% 10% ypider cat 28% 6) What percent of people said the cat was their favorite pet? 7) What percent of people preferred either the hamster or the spider? 8) Which pet did the greatest number of people like? 	5) What percent of people said Lion King was their favorite?		hamster
10) Which pet did the least amount of people say was their favorite?	 6) What percent of people said the cat was their favorite pet? 7) What percent of people preferred either the hamster or the spider? 8) Which pet did the greatest number of people like? 9) Which two pets did about half the people say was their favorite? 		
Math 90 80 70 60 50 40 30 20 10 90 80 70 60 50 40 30 20 10 0 10 90 80 70 60 50 40 30 20 10 0 10<		 0 80 70 (60 50 40 30 20 10 0



Reading a Pie Graph	Name:	Answer Key
Use the graph to solve.		Answers
School Store Sales		1. 27%
pens 17%		2. folders
erasers pencils 23% 12%		3. rulers
paper 11%		4. folders & erasers
folders		5. 35%
27%		6. <u>15%</u>
1) What percent of the sales were folders?		7. social studies
2) Which product sold the best?2) Which are dest sold the area (2)		8. <u>31%</u>
3) Which product sold the worst?4) Which is a solution of the solution of the		9. english
4) Which two products accounted for about half the sales?5) What is the combined amount of erasers and pencils sold?		social studies &
• Time Spent on Homework	•	10. <u>science</u>
spelling 14% reading 15%		
6) What percent of the time was spent working on reading?		
7) The most time was spent on which subject?		
8) What is the combined amount of time spent on science and english?		
9) The least time was spent on which subject?		
10) Which two subjects accounted for about half the time spent?		